

INSTALLATION INSTRUCTIONS FOR PART 98-5999

Applications

DIN SIZED POCKET

FORD

MUSTANG 1994-2000 TAURUS 1986-1989

MERCURY SABLE 1986-1989

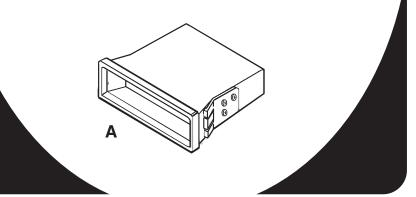


KIT FEATURES

• Holds Three CD Jewel Cases

KIT COMPONENTS

• A) Pocket





1-800-221-0932



www.metraonline.com

© COPYRIGHT 2001-2008 METRA ELECTRONICS CORPORATION Rev. 11-03-08



INSTALLATION INSTRUCTIONS FOR PART 98-5999

Applications

DIN SIZED POCKET

FORD

MUSTANG 1994-2000

TAURUS 1986-1989

MERCURY SABLE 1986-1989

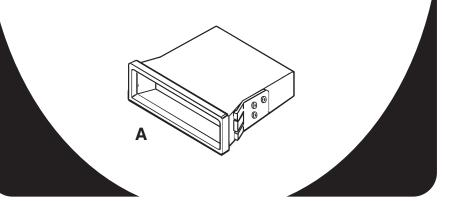


KIT FEATURES

Holds Three CD Jewel Cases

KIT COMPONENTS

• A) Pocket





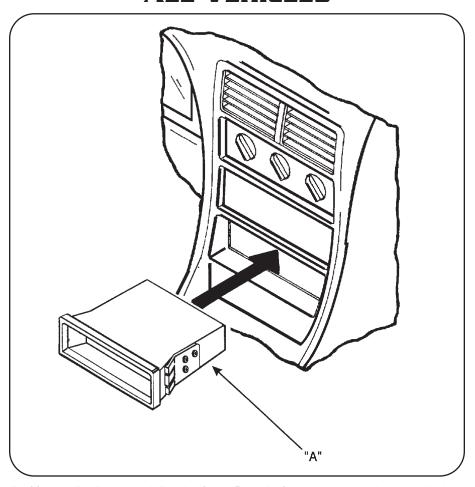
1-800-221-0932



www.metraonline.com

© COPYRIGHT 2001-2008 METRA ELECTRONICS CORPORATION Rev. 11-03-08

ALL VEHICLES



Position the **Pocket** so each Bracket is configured with (2) screws on the top and (1) screw on the bottom ("A"). Slide the **Pocket** into the dash opening until the side clips engage.



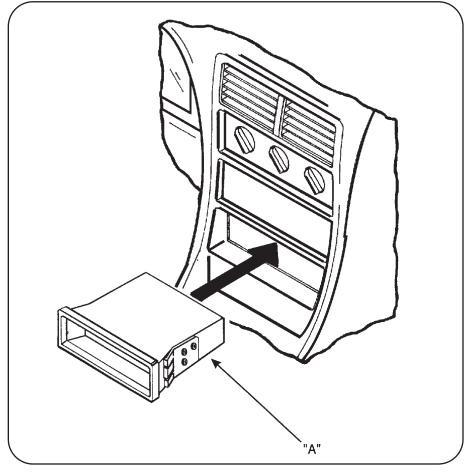
KNOWLEDGE IS POWER Enhance your installation and fabrication skills

Enhance your installation and fabrication skil by enrolling in the most recognized and respected mobile electronics school in our industry

Log onto www.installerinstitute.com or call 800-354-6782 for more information and take steps toward a better tomorrow.



ALL VEHICLES



Position the **Pocket** so each Bracket is configured with (2) screws on the top and (1) screw on the bottom ("A"). Slide the **Pocket** into the dash opening until the side clips engage.



KNOWLEDGE IS POWER Enhance your installation and fabrication skills

by enrolling in the most recognized and respected mobile electronics school in our industry

Log onto www.installerinstitute.com or call 800-354-6782 for more information and take steps toward a better tomorrow.